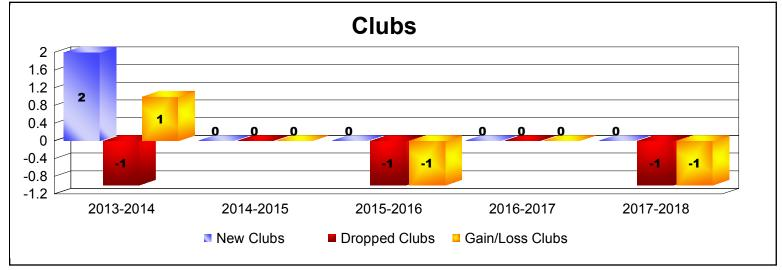
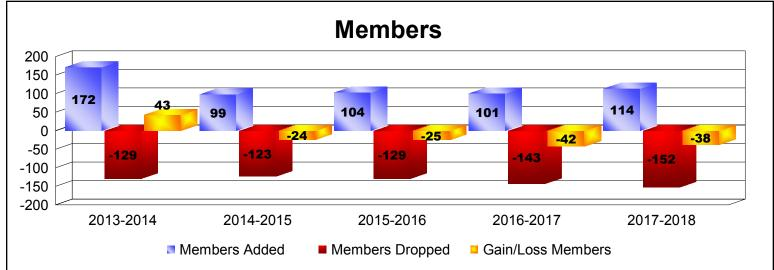
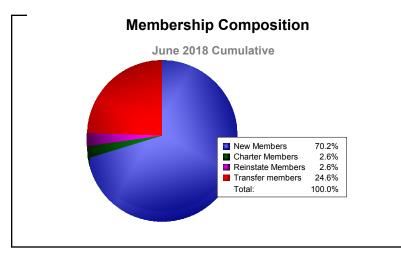
District 202 F

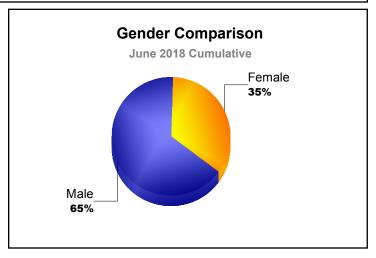
As of June 2018 Cumulative

Year	New Clubs	Dropped Clubs	Gain/ Loss Clubs	New Members	Charter Members	Reinstate Members	Transfer Members	Total Member Added	Total Members Dropped	Gain/ Loss Members
2013-2014	2	-1	1	103	54	1	14	172	-129	43
2014-2015	0	0	0	83	7	3	6	99	-123	-24
2015-2016	0	-1	-1	94	2	2	6	104	-129	-25
2016-2017	0	0	0	87	1	1	12	101	-143	-42
2017-2018	0	-1	-1	80	3	3	28	114	-152	-38
Average	0	-1	0	89	13	2	13	118	-135	-17









MBR0065 Page 1 of 1 8/27/2018 9:23:00AM